

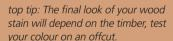
shape shifter

In older homes you'll often be faced with unusually shaped rooms. potentially creating a design conundrum. Rather than shy away from these odd shapes, it can be a great opportunity to make bold design decisions. In this room, painting the walled-in chimney recess in the light silver grey tones of Resene Concrete creates a beautiful space to display artwork. The deep charcoal shade of Resene Nocturnal on the cabinet and pendant complement this, while the cushion and tealight tie these together harmoniously. Using Resene Colorwood Shade on the flooring anchors the room and pairs well with the luscious caramel touches on the side table in Resene Colorwood Bask and neutral tones in the cushions and wall art. Choosing a fresh white couch and painting the coffee table in Resene Triple Concrete reflects the crispness of the wall colour. Overall, the classic combination of black. tan and white is given a sophisticated lift in this room with deep charcoal, soft lush caramel and soft grey.

Other colours to try with soft grey - deep blues, soft greens and rich burgundies.



Resene Cab Sav



Flooring and bowl are in Resene Colorwood Shade, showing the influence the wood colour has on the look of the final finish. Background painted in Resene Concrete, beaded deco object in Resene Colorwood Bask, book and vase in Resene Gold Coast and tealight holder in Resene Nocturnal.

proiect Vanessa Nouwens image Bryce Carleton Sofa and wall hanging from Freedom, throw from Adairs.

Colours as close as printing allows. Always view a physical sample or try a Resene testpot before making your final choice.

floral refresh

Reminiscing about the time spent in your great grandparents' retro floral wallpapered kitchen may not evoke thoughts of modern style, but floral wallpapers are enjoying a major comeback. For a dining space like this one, harking back to a bygone era while still having its feet firmly planted in the modern world, try the delightful florals of Resene Wallpaper Collection 220482. Choosing to feature the wallpaper on the top section of the wall leaves an opportunity to use a colour within the pattern for the wall below, picking the less prominent vintage yellow tone makes classic Resene Spanish White the perfect choice. The light timber Shaker style round table brings a modern touch, surrounded with jewel coloured chairs. Resene Quarter Spanish White and Resene Double Spanish White team up on the floor in creamy tonal stripes. Resene Cest La Vie on the pendant and Resene New York Pink on the ceramic plant holder reflect the rose pinks in the wallpaper, while the rich emerald velvet of the chairs complements the wallpaper's pastel hues.

Other colours to try with buttery whites - rich browns, olive greens and deep grey blues.

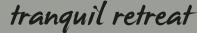


Resene Rhino

top tip Test your colours in your room using Resene testpots painted on to A2 cardboard leaving a plain 2cm border.

Background in Resene Quarter Spanish White and Resene Double Spanish White, vases in Resene Wax Flower, craft flowers in Resene Wallpaper Collection 220482, A4 drawdown paint swatches (from bottom) in Resene Quarter Spanish White, Resene Spanish White, Resene Double Spanish White, Resene Rewilding, Resene Half Popcorn, Resene Cest La Vie and Resene Wax Flower.

project Annick Larkin image Bryce Carleton Table and chairs from Danske Mobler, lamp from Freedom.



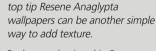
Colours have always had an effect on our sense of wellbeing and the choice of soft natural tones is a great way to create a tranquil haven. This bedroom uses a limited palette offering peaceful tones of cloudy greens and warm grevs. Resene Ravine features behind the bed. eliminating the need for a traditional bedhead. Using Resene Sandtex tinted to the soft grey of Resene Concrete offers texture to the side wall, the colour offsetting the sea greens and floorboards finished in Resene Colorwood Whitewash, while staying within the natural tonal range that makes this space so peaceful. When deciding on accent colours, keeping to the same colour family will emphasise them without making too much of a splash. Soft olive green, lightly colourwashed timber and the peaceful tone of Resene Ravine work harmoniously with the pillow, pendant and planter. Creating a minimalist sanctuary doesn't have to mean a clinical space. Using a neutral palette and soft tonal accents like these is a great way to create a peaceful retreat.

Other colours to try with soft greens - grev browns, soft blues and rich toned oranges.

resene.com

Resene Kashmir Blue

> Resene Alert Tan



Background painted in Resene Sandtex Mediterranean effect tinted to Resene Concrete, vase painted in Resene Raven, A4 drawdown paint swatches in (from left) Resene Concrete. Resene Ouarter Tasman, Resene Half Tasman, Resene Cloudy and Resene Ravine

project Kate Alexander image Bryce Carleton Feature cushions by Kelly Wearstler from Warwick Fabrics, lampshade from Città. bedspread from Thread.

Colours as close as printing allows. Always view a physical sample or try a Resene testpot before making your final choice.



